

FIRST KEYSTONE PECOS INDUSTRIAL PARK <u>The "Bobcat" Series</u>

We now offer a simpler & slimmer line of buildings on modest-sized fenced lots along with shared parking out front in a true business park setting. While employing our signature finishes, this class of buildings is aimed at service & supply companies which are looking to set up an outpost in the heart of the Delaware Basin or are at the entry-level in their own development where practicality & simplicity are important. There are very few comparable commercial buildings of this class in the Delaware Basin. Our price-points are aimed to induce companies to move to Pecos who cannot afford the costs of large standard-sized facilities. Bobcat Lots & Buildings are a low-cost/low-risk approach to set up a physical

presence with a high-quality facility.

✓ Continuously building
✓ Multiple models
✓ Phase 1 = Sold Out!

We are available to provide a lease quote at any time.

First Keystone Pecos Industrial Park, L.P.

P.O. Box 2, Wycombe, PA 18980 Office: (215) 598-3000 Cell: (267) 278-0557 jprice@first-keystone.com www.1keystone.com

Moriah Brokerage Services Trey Dennis Cell: (432) 236-7500 trey@moriahgroup.net

January 16, 2024



"The Bobcat Product Line"



Our Standard 3,750 s.f. Office/Shop/Warehouse

We offer all the necessary features of a presence in the oil field: offices, break/conference room, maintenance, secure storage, along with great access/egress to key highways. Upgrades & further amenities are also available. RV spaces are optional (ask us for availabilities).

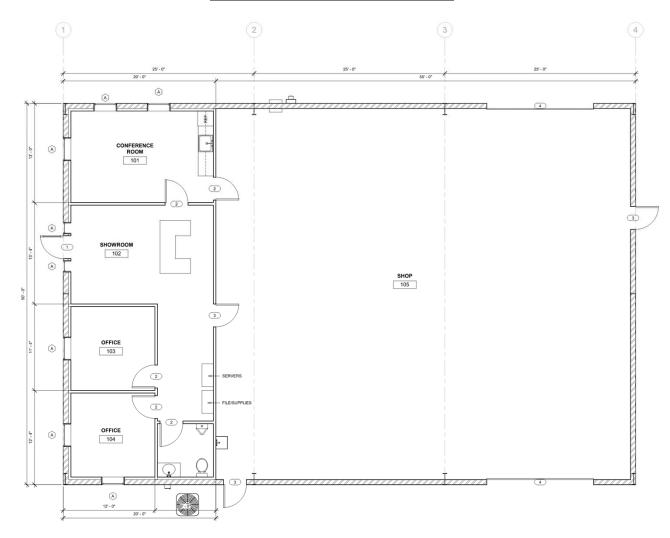
BOBCAT STANDARD – 3,750 sf







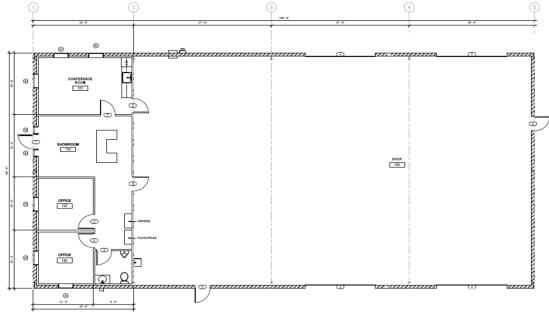
BOBCAT STANDARD - 3,750 sf



<u>BOBCAT XL – 5,000 sf</u>

14" - 1-0





<u>BOBCAT XL - 5,000 sf</u>

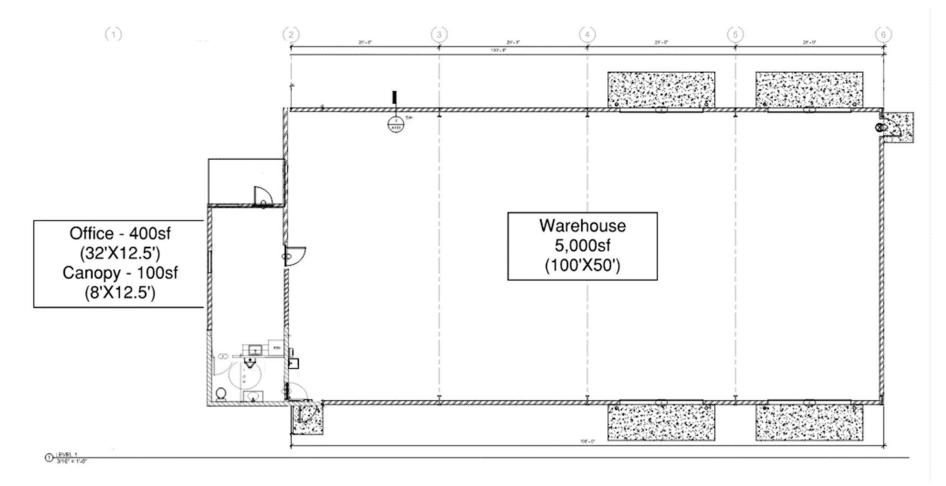








BOBCAT XL LITE – 5,500 sf





Key Attributes

The First Keystone Pecos Industrial Park is the only Class A industrial park serving the Delaware Basin.

Standard: 3,750 s.f.

- Office: 1,000 s.f. -- multiple floorplans available
- Shop: 2,750 s.f.
 - 16' eave
 - 2 x 14' overhead doors (electric openers)
 - Fan/louvres
 - Expandable
- Yard 1 acre
 - Fenced with sliding gate
 - Top-of-the-line caliche
 - Multiple entrances
 - Additional parking in front

Other Amenities (Standard)

- Fiber (Windstream)
- Electric
- Public water
- B2B business cluster
- Pure office floorplan
- 220V external outlet
- Overhead fan
- Electric door opener
- Work force housing next door
- RV Park 1/4 mile

Featured Upgrades

- RV hook-ups (3)

<u>XL:</u> 5,000 s.f.

- Office: 1,000 s.f.
- Shop: 4,000 s.f.
 - 16' eave
 - 4 x 14' overhead doors (electric openers)
 - Fan/louvres
 - Expandable
- Yard 1 to 2 acres
 - Fenced with sliding gates
 - Top-of-the-line caliche
 - Multiple entrances
 - Additional parking in front

XL Lite: 5,500 s.f.

- Office: 400 s.f.
- Covered Entrance: 100 s.f.
- Shop: 5,000 s.f.
 - 16' eave
 - 4 x 14' overhead doors (electric openers)
 - Fan/louvres
 - Expandable
- Yard 2 acres
- Fenced with sliding gates
- Top-of-the-line caliche
- Multiple entrances
- Additional parking in front

Available* Upgrades

- Expandability
- Building larger footprint
- B2B floorplans
- Showers
- Covered parking
- Paving
 - Wash bay
- Crane
- Concrete aprons
- *Most require B.T.S.



Bobcat Options – Multiple Versions

Version:	А	В	С	D
Building:	"Standard"	Shop/Warehouse	"XL"	XL-Lite
S.F.	3,750	3,750	5,000	5,500
Shop	2,750	2,750	4,000	5,000
Office	1,000		400 (+ 100 sf canopy)	500
Yard:				
Size (ac.)	+/- 1.0	+/- 1.0	+/- 1.0 or 2.0	+/- 2.0
Fenced/Gated	\checkmark	\checkmark	\checkmark	✓
Offsite Detention	\checkmark	\checkmark	✓	✓





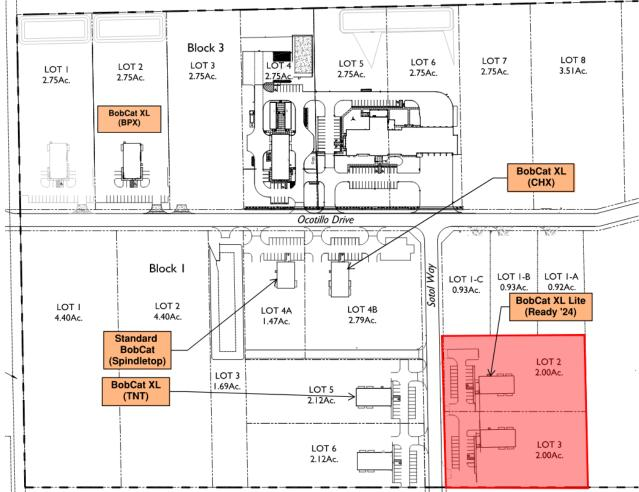
Bobcat Specifications

	Α	В	С	D
	3,750sf Standard	3,750sf Warehouse	5,000sf XL	5,500sf XL Lite
Shop	2,750 sf	3,750 sf	4,000 sf	5,000 sf
Office	1,000 sf	N/A	1,000 sf	400 sf
Eave height	16'	16'	16'(shop);14'(Office)	16'
Liner Panels	8'	8'	8'	8'
3" insulation	Yes	Yes	Yes	Yes
Overhead Doors (14')	2	2	4	4
Electric Openers	Yes	Yes	Yes	Yes
Bollards	Yes	Yes	Yes	Yes
Aprons	Yes	Yes	Yes	Yes
Shop Fan	Yes(Louvre Option)	Yes(Louvre Option)	Yes(Louvre Option)	Yes
Mopsink	1	1	1	Yes
EV Charge	Yes	Yes	Yes	Yes
Washer/Dryer Hook-ups	Yes	No	Yes	Yes
Heat/AC	Yes	N/A	Yes	Yes
Bathroom	1	1	1	1
Kitchenette	Yes	N/A	Yes	Yes
Sink	Yes	N/A	Yes	Yes
Cabinets	Yes	N/A	Yes	Yes
Yard (acres)	+/-1.0 ac.	+/-1.0 ac.	+/-1.0 ac. or 2.0 ac.	+/-2.0 ac.
Fenced/Gated	Yes	Yes	Yes	Yes
Utilities				
Water - TOPC(Public)	Yes	Yes	Yes	Yes
Sewer - On-site Septic	Yes	Yes	Yes	Yes
Electricity - TNMP/TXU	Yes	Yes	Yes	Yes
Telecom (Fiber) - Windstream	ו			

Plus Multiple Office Floorplans



Site Plan





Three Office Floorplan Options

